

The sun-protecting mood setters

#### **Terrace awnings**

#### The sun-protecting mood setters

Do you want to enjoy the sunny months on your patio? Terrace awnings create shade to enjoy the fresh air and the view on your beautiful garden. A cool terrace, the indoors keep a comfortable temperature and furniture is protected from fading colours by the bright sunshine.

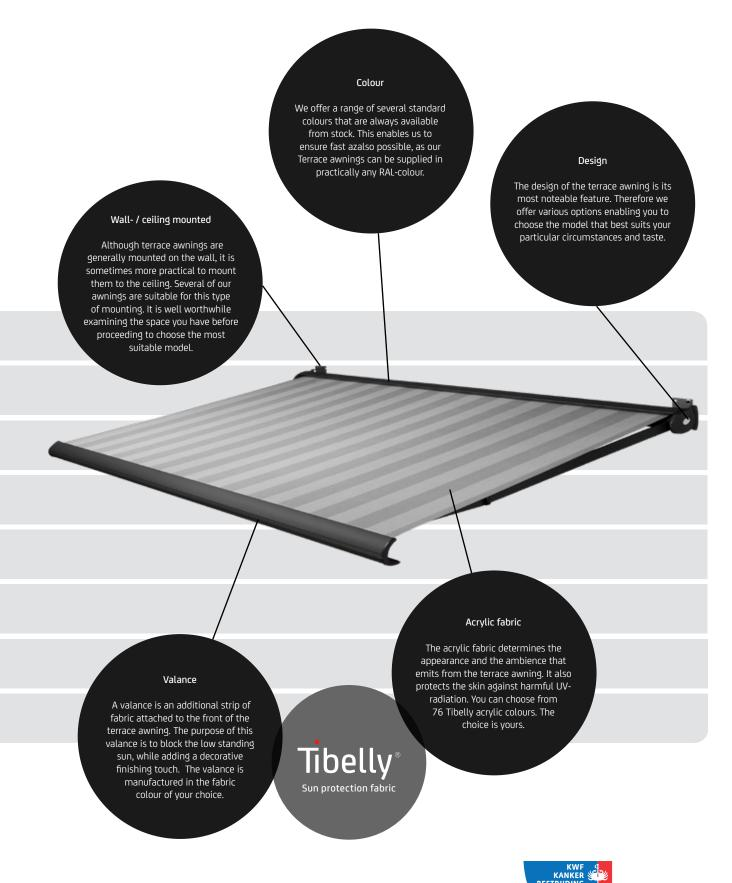
Terrace awnings are primarily used for terrace or patio applications. Thanks to their special construction, this type of awning offers you total freedom of movement beneath the sun protection system and therefore the possibility to furnish the terrace as you like. We offer you an extensive range of options in terms of both appearance and user convenience.

Picca®	4
Furore® Cassette	6
Primo® / Linea®	8
Gota®	10
Oliva®	12
Bella®	14
Jan des Bouvrie	16
Senza®	18

#### Control systems

To ensure the ease of use of our terrace awnings, we have chosen to equip our products with high quality electrical control systems. Nevertheless a few models are also still manually operational. The electrical control systems offer several options. For instance, you may choose to operate your terrace awning using a wall-mounted switch, remote control unit, or even an app installed on your smartphone or tablet. Ask your local dealer about the possibilities available.






#### In support of the Dutch Cancer Society (DCS)

For each meter of acrylic fabric sold,  $\in$  0,05 is donated to the Dutch Cancer Society (DCS). This helps to make scientific research on skin cancer possible. For more information, please visit the website www.kwf. nl/english. If you are curious about how much the campaign has already achieved, please check www. tibelly.nl.

## Picca<sup>®</sup> Terrace awning





A quality terrace awning does not necessarily have to be expensive. The Picca provides striking proof of this. Thanks to its excellent price/quality ratio and efficient semi-circular design, the Picca has been one of our most popular terrace awnings for several years.

The unique anti-jam system ensures that the awning always closes perfectly from any position. The rock-solid retractable arms ensure a free space under the awning. By using high-quality materials, such as aluminium and stainless steel, this screen is an example of absolute durability. To give it a personal touch and match it to the surroundings you can choose from a wide range of Tibelly acrylic fabrics.



- ☐ Favourable price/quality ratio
- igcirc Wall-mounting concealed behind the awning
- $\bigcirc$  Fitted using only two supports (up to 4500 mm)
- Available with covers in matching colour
- igcap Available with or without valance
- Available with manual or electrical control system

#### Colours

Pure white











#### Maximum dimensions

	Width	Projection
Picca	5500 mm	2500 mm
Picca	5000 mm	3000 mm

#### Mounting

Wall mounted Ceiling mounted











## Furore® Cassette

Terrace awning





The Furore Cassette, a terrace awning known for its beautiful, compact and fully closed design. The wall mounting is concealed behind the awning, thus seamlessly connecting to the facade. It's equipped with an upper roller system and a PVC fabric guide, so the fabric always has sufficient distance from the arms and always closes perfectly. This not only looks beautiful, but the fabric is also fully protected against weather effects.

The rounded cassette provides a striking appearance, both opened and closed. Searching for a terrace awning that combines simplicity and quality with a modern design, the Furore Cassette is your choice.



- ☐ Favourable price/quality ratio
- igcirc Wall-mounting concealed behind the awning
- Beautiful design with smooth rounded accents
- Optimal protection against weather effects
- igcirc Available with or without valance
- Available with manual or electrical control system

## RAL 9016 RAL 9010 RAL 9010

#### Maximum dimensions

	Width	Projection
Furore Cassette	5500 mm	2500 mm
Furore Cassette	5000 mm	3000 mm

#### Mounting

Colours

Wall mounted Ceiling mounted








## Primo<sup>®</sup> Linea<sup>®</sup>

Terrace awning





Our Primo terrace awning distinguishes itself from other models due to the extremely compact design. When closed, the cassette measures just 122 mm high. This makes it one of the most compact terrace awnings on the market. The Linea is almost identical to its sister model, the Primo. It also measures just 122 mm high when closed. The difference between the two models is that a Linea has a fully closed cassette. Therefore the Linea can be applied in larger dimensions than the Primo and the fabric is not partially, but fully protected against the weather.

If you are looking for a terrace awning that occupies little space, without compromising on quality, then the Primo or Linea are the models for you. It's your choice.



- $\bigcirc$  One of the most compact terrace awnings on the market
- ☐ Smooth rounded accents
- Mounted using only two supports (up till 4500 mm)
- Available with or without valance
- Available with manual or electrical control system

#### Colours

Pure white

Cream











\*Only Primo® \*\*Only Linea®

#### Maximum dimensions

	Width	Projection
Primo	5500 mm	2500 mm
Primo	5000 mm	3000 mm
Linea	6000 mm	2500 mm
Linea	5500 mm	3000 mm

#### Mounting

Wall mounted Ceiling mounted
















Linea 5500x3000



## Gota® Terrace awning





The Gota, a highly popular terrace awning due to its design and the wide range of available colours. When closed it has an appealing oval shape. The adjusting device of the Gota is covered behind beautifully finished teardrop covers. These stylistic features do not detract from its quality at all. It can be installed in almost every situation due to its unique installment possibilities. If you are looking for a stylish and high quality terrace awning, then Gota is the model for you.



- Wide range of colour options
- ☐ Fabric fully protected in cassette
- Appealing teardrop design
- Available with or without valance
- Available with manual or electrical control system

Colours

#### Maximum dimensions

	Width	Projection
Gota	6000 mm	2500 mm
Gota	5500 mm	3000 mm

#### Mounting

Wall mounted Ceiling mounted

#### Certifications








RAL 9001



## Oliva® Terrace awning





Oliva's distinguishing features are its olive-shaped appearance, unique adjustment settings and substantial dimensions. These ensure that the Oliva can be fitted in almost any imaginable situation. As a larger version of a Gota, the Oliva is also an attractive addition to your facade, when closed. If you are looking for a stylish and high quality terrace awning with stunning looks, then Oliva is your model.



- ☐ Fabric fully protected in cassette
- ☐ Big shadow covered surface at max dimensions
- $\bigcirc$  Unique olive-shaped design
- Available with or without valance
- Available with manual or electrical control system

#### Colours

Pure White

Cream







iliver anodized

on request

#### Maximum dimensions

	Width	Projection
Oliva	6500 mm	3000 mm
Oliva	6000 mm	3500 mm

#### Mounting

Wall mounted Ceiling mounted








## Bella® Terrace awning





The Bella, it's just as appealing as its name suggests. This Italian beauty is especially intended for the connoisseur in the field of facade design. The stylish designed cassette makes it highly attractive, both when open and closed. The Bella terrace awning offers the ultimate combination of design and quality.



- ☐ Fabric fully protected in cassette
- ☐ Wall-mounting concealed behind the awning
- igcirc Special compact design
- Available with or without valance
- Available with manual or electrical control system

### Colours

Purewhite















#### Maximum dimensions

	Width	Projection
Bella	6500 mm	2500 mm
Bella	6250 mm	3000 mm

#### Mounting

Wall mounted Reinforced mounting










## Jan des Bouvrie

Terrace awning





A unique design by Jan des Bouvrie, Netherlands' best known interior and exterior designer. The minimalist design of this terrace awning is largely characterised by its rectangular cassette, which cuts a fine figure against the facade, both when open and closed. If you are a design enthusiast, who wants to combine style with all the benefits of a high quality terrace awning, then the Jan des Bouvrie model is the solution for you.



- ☐ Fabric fully protected in cassette
- Unique design by Jan des Bouvrie
- Stylish design on any facade, when open and closed
- Wall-mounting concealed behind the awning
- Available with electrical control system

#### Maximum dimensions

	Width	Projection
Jan des Bouvrie	6500 mm	2500 mm
Jan des Bouvrie	6250 mm	3000 mm

# Colours

#### Mounting

Wall mounted








## Senza® Terrace awning





The Senza is the most advanced and luxurious terrace awning in our range. Although it's the largest model, this doesn't detracts from the quality. The secret lies in its design. The forces acting upon it are evenly spread, thus achieving optimum stability. If you are looking for a high quality and luxurious terrace awning that can spread op to widths up to 15 meters, then the Senza is the solution for you.



- Awnings linkable up to widths of 15000 mm
- igcirc Optimum stability, thanks to steel support tube
- igcirc Wall-mounting concealed behind the awning
- Available with or without valance
- Available with manual or electrical control system

#### Affic white



Colours









#### Maximum dimensions

	Width	Projection
Senza	7485 mm	3500 mm
Senza (coupled)	15000 mm	3500 mm

#### Mounting


Wall mounted Ceiling mounted













T100 White Uni	T135 Parchment tweed Uni	T119 Blue Uni
T127 Pearl tweed Uni	T102 Beige Uni	T120 Navy Uni
T121 Light grey Uni	T133 Sand chiné tweed Uni	T132 Lime green Uni
T138 Light grey chiné Uni	T366 Taupe Uni	T117 Forest green Uni
T122 Grey Uni	T128 Sepia tweed Uni	T384 Anthracite/grey Block 15 cm
T136 Stone tweed Uni	T134 Brown Uni	T386 Grey/light grey Block 15 cm
T367 Slate Uni	T107 Yellow Uni	T362 Black/cream Block 15 cm
<b>T139</b> Dark grey chiné Uni	T109 Ochre Uni	T356 Grey/cream Block 15 cm
<b>T131</b> Carbon Uni	T340 Orange Uni	<b>T507</b> Black/cream Block 10 cm
T365 Charcoal tweed Uni	T112 Traffic red Uni	T515 Grey/cream Block 10 cm
<b>T368</b> Black Uni	T113 Ruby red Uni	<b>T503</b> Grey/white Block 10 cm
T103 Naturel Uni	T114 Burgundy Uni	T254 Anthracite/cream Fantasie Meieri
The fabric colours shown in this brochure can	slightly differ from the reality due to the printing deviation	<b>T212</b> Grey/light grey Fantasie Kempen









We set great store by the quality of our sun protection systems. All our products are compliant with the CE standards and, since the year 2000, have been subjected to extensive testing by TÜV Nord. This is carried out in accordance to multiple DIN-standards. Our sun protection systems are tested on the basis of three criteria:

- Lifespan class
- Waterload class
- Wind resistance class









#### Lifespan class according DIN EN 13561

Lifespan expresses the number of extension and retraction movements that an exterior sun protection system can withstand. The overview below indicates the various classes applicable in accordance with the EN 13561 standard.

Number of movements	Class 1	Class 2	Class 3
Open and closed	3.000	7.000	10.000

#### Waterload class according DIN EN 1933

Waterload expresses the number of water in liter/m<sup>2</sup> per hour that an exterior sun protection system can withstand. This indicates, the quantity rainfall which a fully open sun protection system with a slope of 14° (Corresponds to a slope of 25%) must be able to drain. The following list shows which water load classes there are.

Waterload class	Class 1	Class 2
Quantity rainfall	17 Liter/m² per hour	56 Liter/m² per hour



#### Wind resistance class according DIN EN 1932

Wind load is the maximum force of the wind which an opened exterior sun protection system can withstand. The overview below indicates the various wind resistance classes.

Wind resistance class	Class 0	Class 1	Class 2	Class 3
Beaufort-scale	< 4	4	5	6
V (km/u) (maximum)	< 28 km/h	28 km/h	38 km/h	49 km/h
V (m/s) (maximum)	< 7,8 m/s	7,8 m/s	10,5 m/s	13,6 m/s
Nominal test pressure (N/m²)	< 40	40	70	110
Safety test pressure 1,2 p (N/m²)	< 48	48	84	132

#### Example:

Wind resistance class  $1 = \text{Beaufort-scale class } 4 = \text{wind speed of max. } 28 \text{ km/h of } 7,8 \text{ m/s} = \text{pressure of } 40 \text{ Newton per m}^2$ .



Your sun protection system dealer: